



# **OWNER'S MANUAL**

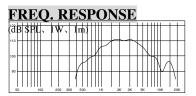
Thank you for purchasing PA speaker system of **EMIX** series. All of **EMIX** series products have been tested strictly before shipping. **EMIX** series PA speaker system is widely used in hotel, trade building, supermarket, school, entertainment, etc. It's the most ideal choice of you! In order to facilitate installing, modulating and running please read this manual carefully before setup.

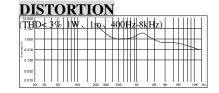
## FEATURES:

- The products have gotten waterproof certificate and other certificates and are suitable for outdoor use;
- Equipped with brackets for installation;
- The speaker units have the features of high sensitivity and high dynamic range and different power can be chosen.

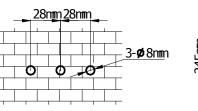
## **SPECIFICATIONS**

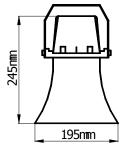
Freq. Resp	400Hz-8kHz	Rated Power	15W
Sensitivity	$105 \pm 2 dB$	Dimension(L $\times$ W $\times$ H)	195×195×250mm
Max SPL	117±2dB	Weight	1.7kg





### POSITIONING DIMENSIONS & DIAGRAM





### **INSTALLATION**

- 1. Fit three  $\Phi$ 8mm screws in the position where needed to install a speaker;
- 2. Set the system in those three screws;
- 3. Connect audio broadcasting wire to the impedance according to the table below;

	100V
2.0Κ Ω	5W
1.0Κ Ω	10W
667 Ω	15W

4. Finally, adjust the direction of the system and examine whether it is steady.

www.emix.com.my